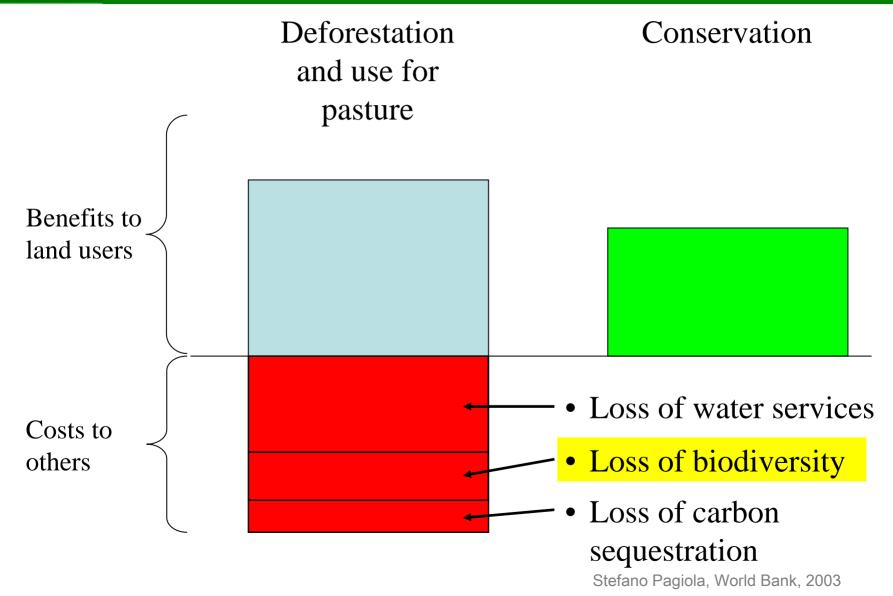
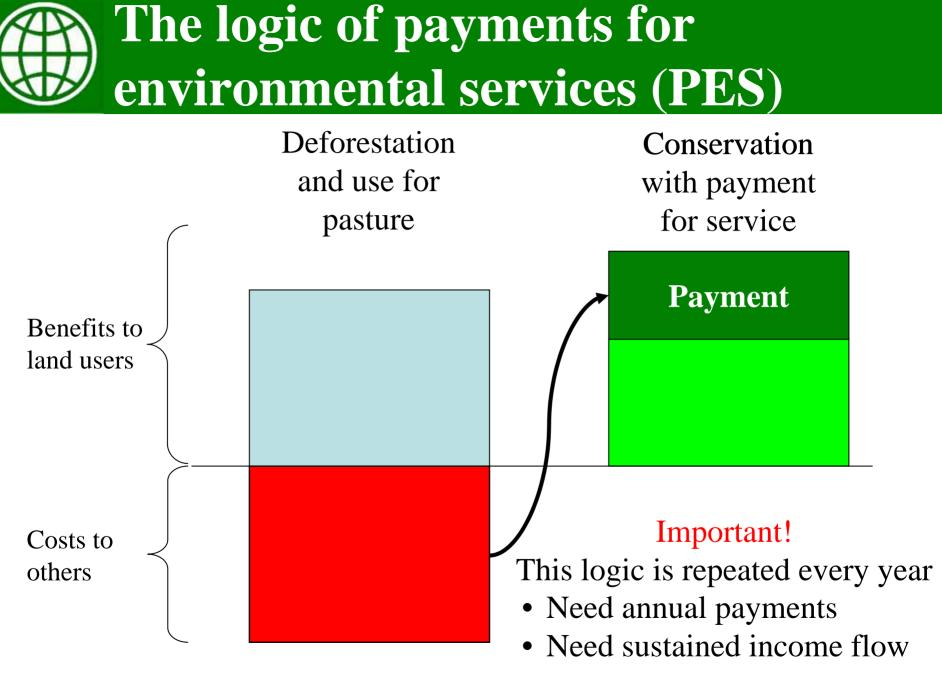
Can Programs of Payments for Environmental Services Help Preserve Wildlife?

### **Stefano Pagiola** Environment Department World Bank

Convention on International Trade in Endangered Species of Wild Fauna and Flora Workshop on Economic Incentives and Trade Policies Geneva, December 1-3, 2003







Stefano Pagiola, World Bank, 2003

# Payments for environmental services: National initiatives

Colombia:

Cauca Valley water user associations

Costa Rica:

- FONAFIFO/Pagos por servicios ambientales
  - Heredia: Environmentally adjusted water tariff

Ecuador:

El Salvador:

Mexico:

Venezuela:

South Africa:

- Mesa permanente de servicios ambientales
- Tacuba, San Francisco de Menéndez
- Pago por servicios ambientales bosques-agua
  Coatepec pilot
- CVG-Edelca payments for conservation of Río Caroní
- Working for Water Program

• Quito: FONAG

Cuenca: ETAPA

4

# **Payments for environmental services:** World Bank support

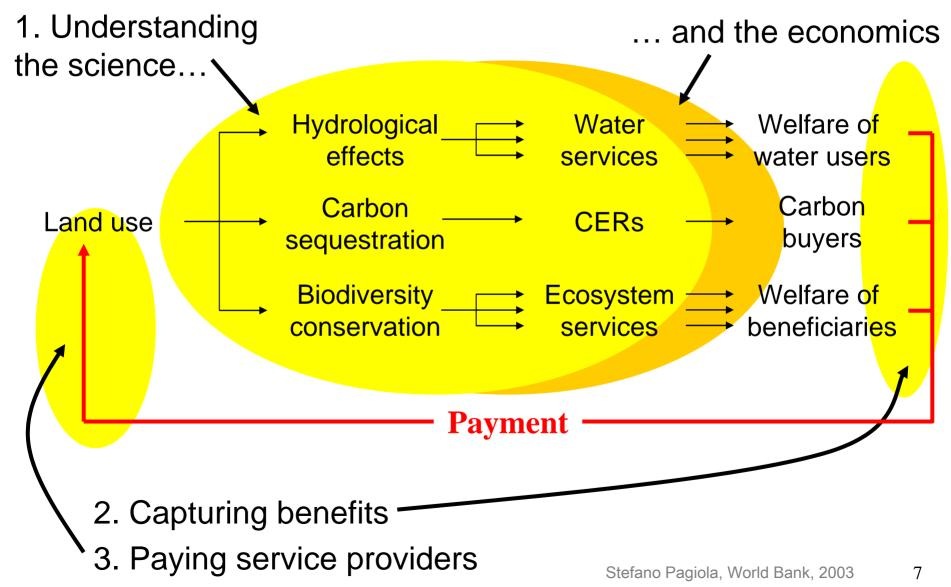
- Projects under implementation:
  - Costa Rica: Ecomarkets Project (\$33 million WB + \$8 million GEF)
  - Colombia/Costa Rica/Nicaragua: Regional Integrated Silvopastoral Ecosystem Management Project (\$4.5 million GEF)
  - **Guatemala:** Western Altiplano Natural Resources Management Project (US\$32 million, incl. US\$2 million pilot PES component)
- Projects under preparation:
  - Mexico: Technical support to national PES program
  - Venezuela: Canaima National Park Project
  - South Africa: Cape Action Plan for the Environment (CAPE)
  - Dominican Republic, Ecuador, El Salvador: Pilot PES projects
- Research:
  - Case studies
  - Hydrological aspects
  - Valuation
- Capacity building:
  - Courses in Ecuador, Venezuela, Panama, Perú, Mexico, South Africa, Senegal



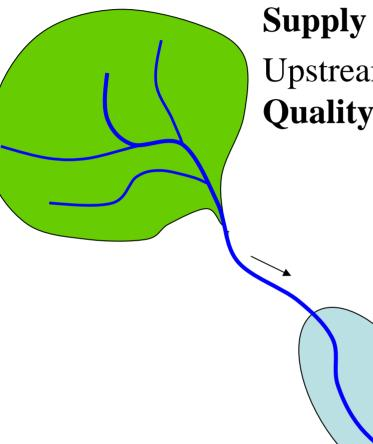
## How PES mechanisms work

- Characteristics of supply understanding the science
- Characteristics of demand who is going to pay?
- Contracting with service providers making sure we get what we want
- Example of water services
- Application to wildlife









### **Supply of services:**

Upstream forest cover can affect the **Quantity**, **Quality**, and **Timing** of water flows

#### **Demand for services:**

Possible beneficiaries:

- Domestic water use
- Irrigated agriculture
- HEP
- Fisheries
- Recreation
- Downstream ecosystems



# Hydrological effects: myths and reality

- Myth: Forests increase precipitation
- **Reality:** Minor effect, except at continental scale
- Myth: Forests slow runoff
- Reality: True
- Myth: Forests increase total annual water flow
- Reality:Because of increased evapotranspiration, forests usually *reduce*<br/>total annual water flow.<br/>*Exception:* Cloud forests
- **Myth:** Forests increase water flow in the dry season
- Reality: Unclear
- **Myth:** Forests reduce flooding
- **Reality:** True at small scales, not at large scales
- Myth: Forests reduce erosion
- **Reality:** Depends on use that is made of deforested areas

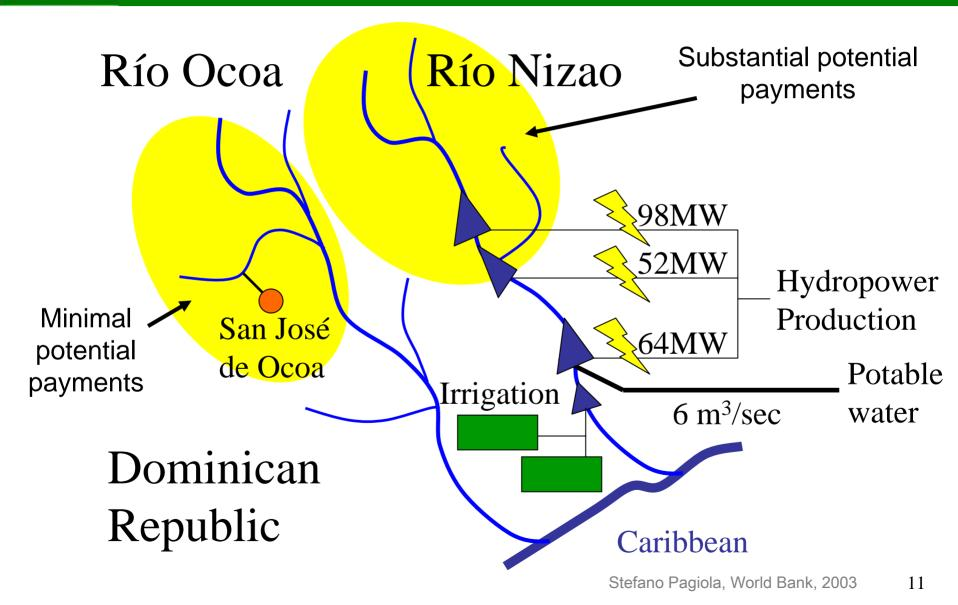
9



# Water services: key characteristic

# Water flows downhill







# **Identifying environmental services**

## **Demand:**

- What specific services?
- Who benefits from these services?
- How much benefit do they receive?

# **Supply:**

- How are these services generated?
- How much more or less of these services would we receive if land use changed?
- Who generates these services?

# **Identifying water service beneficiaries Example: Municipal water supply**

#### What do they need?

- Minimum quantity
  - Depends on size of the population
  - Needs increase over time if the population is growing
- Constant flow year-round
- Minimum quality

What alternatives do they have?

- Reducing consumption, increasing efficiency of distribution
- Obtaining water from other sources
- Treating water to improve its quality

How could part of this value be captured?

Water tariff rates



- Who benefits from environmental services?
- How much do they benefit?
- How can part of these benefits be captured to help finance conservation?
- How should funds be managed?



## **Costa Rica: Payments by water users**

Firm	Type of user	Watershed	Watershed size (ha)	Contract area (ha)	Payment (\$/ha/year)
Energía Global	HEP	Río Volcán	3,466	2,493	10
		Río San Fernando	2,404	1,818	10
Platanar SA	HEP	Río Platanar	3,129	1,800	10/30
CNFL	HEP	Río Aranjuez	9,515	5,000	42
		Río Balsa	18,926	6,000	42
		Lago Cote	1,259	900	42
La Manguera SA	HEP	La Esperanza		3,000	10
Florida Ice & Farm	Bottler	Río Segundo	3,870	1,000	10

*Source*: Adapted from S. Pagiola, 2002. "Paying for Water Services in Central America: Learning from Costa Rica." In S.Pagiola, J. Bishop, and N. Landell-Mills, eds, *Selling Forest Environmental Services*. London: Earthscan.



## **Costa Rica: Payments to providers**

	Amount	Distribution of payments (year)						
Contract	(\$/ha)	1	2	3	4	5		
Reforestation	538	50%	20%	15%	10%	5%		
Forest conservation	n 210	20%	20%	20%	20%	20%		

- Based on opportunity costs
- 200,000ha contracted, more than 800,000ha pending
- 83% of contracts for forest conservation
- Only 7% of contracts for reforestation
- But payments insufficient in Heredia's watershed



# **PES and wildlife conservation**

Threats to wildlife

Loss of habitat

• Over-harvesting due to insecure tenure

Over-harvesting due to high demand

Elimination to reduce local costs

Is PES applicable?

Yes - Pay for land users to adopt specified land use

No - first-best is to reform property rights, and PES often not usable if tenure insecure

Possibly, if access to land is critical for harvesting and access can be controlled (but can be expensive)

#### **PES not universally applicable**



# Understanding the science

- Characteristics of threatened species
  - Range?
  - Sensitivity to disturbance?
  - Reproduction rates and patterns?
  - Etc
- Characteristics of access
  - Secure tenure to habitat?
  - Secure rights for wildlife harvesting?
- Economics of species
  - Potential market for harvested species?
  - Does species impose costs on local population?

Potential for landuse based payments to aid in conservation

Feasibility ofland-use basedpayments

Cost of land-use based payments

# What might a payment for wildlife conservation services look like?

- PES can pay to conserve habitat
  - Useful when:
    - Destruction of habitat a main cause for loss of species
    - Access to land is critical for harvesting and can be controlled
- PES can pay for specific management regimes (*i.e.* no hunting)
  - Can be very specific about what will pay for
    - Reduces potential for un-intended conservation effects
    - But can have other un-intended problems
    - Monitoring can be costly
    - Still land-use based



- But:
  - Problems of minimum size, contiguity
  - Won't help with migratory species
  - Doesn't address incentives to over-harvest
- But but:
  - Can make program contingent on size (New York City example)
  - Can help protect critical habitat of migratory species (e.g. wintering sites of Monarch butterfly)
  - Can impose management restrictions in contract
- But but but:
  - Difficult to implement and more expensive
  - 'Weakest link in the chain' problem
  - Need to pay more if impose more restrictions = more expensive
- But but but but:
  - Transaction costs
  - Transaction costs
  - Transaction costs



- In most cases PES need to be made annually, and indefinitely
- Most biodiversity conservation financing mechanisms (GEF, NGOs) not set up to make long-term payments
  - Exception: CTFs, but expensive



## **PES and wildlife: Tentative conclusions**

- Potentially applicable to subset of wildlife conservation cases, but not all
  - 'Accidental' wildlife conservation as result of paying for other environmental services
- Developing effective payments to providers poses lots of implementation problems but probably surmountable
- Who pays? likely to be the main problem